

#### Single Line Uni-directional Transient Voltage Suppressor

#### **DESCRIPTION**

The GSD05T TVS diode is designed to replace multilayer varistors (MLVs) in portable applications such as cell phones, notebooks, and PDA's. It offers superior electrical characteristics such as low clamping voltage, low leakage current and high surge capability. It is designed to protect sensitive electronic components which are connected to power lines, from over-stress caused by ESD (Electrostatic Discharge), EFT (Electrical Fast Transients) and Lighting.

The GSD05T is in a SOD-323 package and will protect one unidirectional line. It may be used to provide ESD protection up to  $\pm 30 \text{kV}$  (Contact and air discharge) according to IEC61000-4-2 , and used to protect USB voltage bus pin (8/20 us) according to IEC61000-4-5.

#### **ORDERING INFORMATION**

Device: GSD05TPackage: SOD-323

♦ Marking: 5H

♦ Material: Halogen free and RoHS compliant

→ Packing: Tape & Reel→ Quantity per reel: 3,000pcs

#### **FEATURES**

♦ Transient protection for high-speed data lines IEC 61000-4-2 (ESD) ±30kV (Contact)

±30kV (Air)

♦ Peak power dissipation: 2800W (8/20µs)

♦ Working voltages : 5V

♦Low leakage current

♦Low clamping voltage

♦ Solid-state silicon-avalanche technology

#### **MACHANICAL DATA**

♦SOD-323 package

♦ Flammability Rating: UL 94V-0

♦ High temperature soldering guaranteed: 260°C/10s

♦ Packaging: Tape and Reel

♦ Reel size: 7 inch

#### **APPLICATIONS**

♦Power lines

♦ Personal digital assistants (PDA's)

♦ Microprocessors based equipment


♦Notebooks, Desktops, and Servers

♦ Cell phone Handsets and Accessories

♦ Portable Electronics

♦ Peripherals

#### **PIN CONFIGURATION**



#### **PACKAGE OUTLINE**





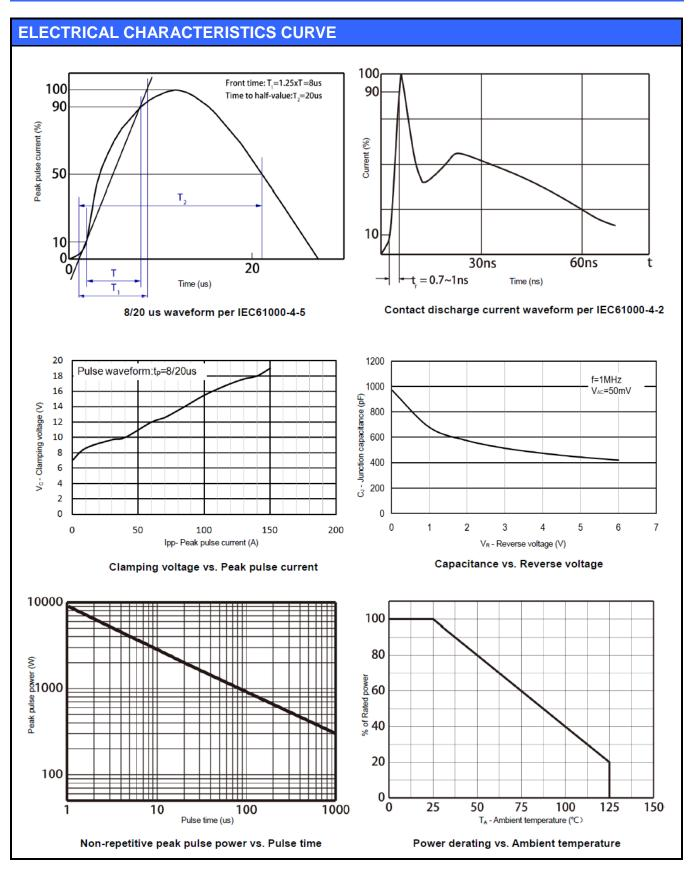
## Single Line Uni-directional Transient Voltage Suppressor

ABSOLUTE MAXIMUM RATING							
Symbol	Parameter	Value	Units				
V <sub>ESD</sub>	ESD per IEC 61000-4-2 (Contact) ESD per IEC 61000-4-2 (Air)	±30 ±30	kV				
P <sub>PP</sub>	Peak Pulse Power (8/20μs)	2800	W				
T <sub>OPT</sub>	Operating Temperature	-55~125	°C				
T <sub>STG</sub>	Storage Temperature	-55~150	°C				
TL	Lead Soldering Temperature	260(10sec)	°C				

ELECTRICAL CHARACTERISTICS (Tamb=25°C)							
Symbol	Parameter	Test Condition	Min	Тур	Max	Units	
V <sub>RWM</sub>	Reverse Working Voltage				5.0	V	
$V_{BR}$	Reverse Breakdown Voltage	I <sub>T</sub> = 1mA	6.0	7.0	8.0	V	
I <sub>R</sub>	Reverse Leakage Current	$V_{RWM} = 5V$			1	uA	
I <sub>PP</sub>	Peak Pulse Current	t <sub>p</sub> = 8/20µs			140	А	
Vc	Clamping Voltage	$I_{PP} = 50A, t_p = 8/20\mu s$			13	V	
		$I_{PP} = 100A, t_p = 8/20 \mu s$			17	V	
		$I_{PP} = 140A, t_p = 8/20\mu s$			20	V	
CJ	Junction Capacitance	$V_R = 0V$ , $f = 1MHz$	900	980	1050	pF	



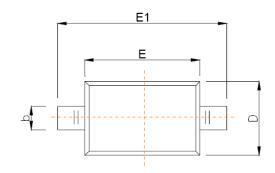
## Single Line Uni-directional Transient Voltage Suppressor

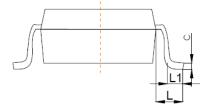


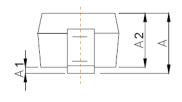


### Single Line Uni-directional Transient Voltage Suppressor

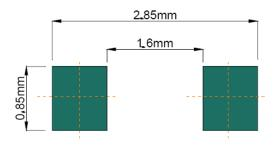
### **SOD-323 PACKAGE OUTLINE DIMENSIONS**







Symbol	Dimensions In Millimeters				
Syllibol	Min	Max			
Α		1.00			
A1	0.000	0.100			
A2	0.800	0.900			
b	0.250	0.350			
С	0.080	0.150			
D	1.200	1.400			
Е	1.600	1.800			
E1	2.500	2.700			
е	1.800	2.040			
L	0.475 REF				
L1	0.250	0.400			
θ	0°	8°			



**Recommended Pad outline**