

GSD12T

Single Line Uni-directional Transient Voltage Suppressor

DESCRIPTION


The GSD12T TVS diode is designed to replace multilayer varistors (MLVs) in portable applications such as cell phones, notebooks, and PDA's. It offers superior electrical characteristics such as low clamping voltage, low leakage current and high surge capability. It is designed to protect sensitive electronic components which are connected to power lines, from over-stress caused by ESD (Electrostatic Discharge), EFT (Electrical Fast Transients) and Lighting.

The GSD12T is in a SOD-323 package and will protect one unidirectional line. It may be used to provide ESD protection up to \pm 30kV (Contact and air discharge) according to IEC61000-4-2, and used to protect USB voltage bus pin (8/20 us) according to IEC61000-4-5.

ORDERING INFORMATION

- ♦Device: GSD12T
- ♦Package: SOD-323
- ♦Marking: H12
- Material: Halogen free and RoHS compliant
- ♦ Packing: Tape & Reel
- ♦Quantity per reel: 3,000pcs

PIN CONFIGURATION



FEATURES

- ♦ Transient protection for high-speed data lines
 IEC 61000-4-2 (ESD) ±30kV (Contact)
 ±30kV (Air)
- ♦ Peak power dissipation: 1540W (8/20µs)
- ♦Working voltages : 12V
- ♦Low leakage current
- ♦Low clamping voltage
- ♦ Solid-state silicon-avalanche technology

MACHANICAL DATA

- ♦ SOD-323 package
- ♦ Flammability Rating: UL 94V-0
- ∻High temperature soldering guaranteed: 260°C/10s
- ♦ Packaging: Tape and Reel
- ♦Reel size: 7 inch

APPLICATIONS

- \diamond Power lines
- ♦Personal digital assistants (PDA's)
- Microprocessors based equipment
- ♦Notebooks, Desktops, and Servers
- ♦ Cell phone Handsets and Accessories
- ♦Portable Electronics
- ♦ Peripherals

PACKAGE OUTLINE





GSD12T

Single Line Uni-directional Transient Voltage Suppressor

ABSOLUTE MAXIMUM RATING								
Symbol	Parameter	Value	Units					
V _{ESD}	ESD per IEC 61000-4-2 (Contact) ESD per IEC 61000-4-2 (Air)	±30 ±30	kV					
P _{PP}	Peak Pulse Power (8/20µs)	1540	W					
Т _{ОРТ}	Operating Temperature	-55~125	°C					
T _{STG}	Storage Temperature	-55~150 °C						
TL	Lead Soldering Temperature	260(10sec)	°C					

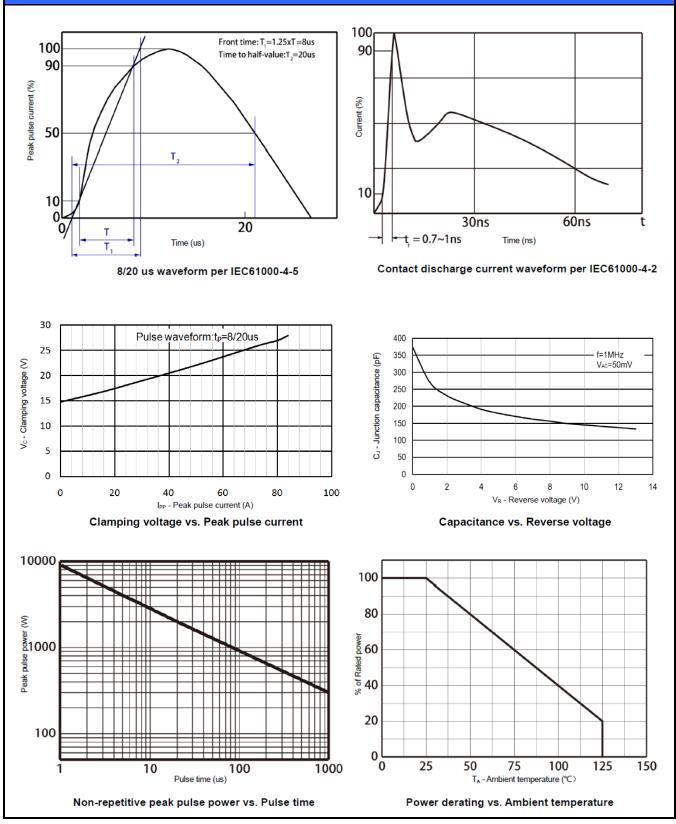
ELECTRICAL CHARACTERISTICS (Tamb=25°C)							
Symbol	Parameter	Test Condition	Min	Тур	Max	Units	
V _{RWM}	Reverse Working Voltage				12	V	
V _{BR}	Reverse Breakdown Voltage	I _T = 1mA	13.5	14.8	15.5	V	
I _R	Reverse Leakage Current	$V_{RWM} = 12V$			1	uA	
I _{PP}	Peak Pulse Current	t _p = 8/20µs			55	А	
Vc	Clamping Voltage	$I_{PP} = 30A, t_p = 8/20 \mu s$			19	V	
		$I_{PP} = 40A, t_p = 8/20 \mu s$			24	V	
		I _{PP} = 55Α, t _p = 8/20μs			28	V	
CJ	Junction Capacitance	$V_R = 0V$, f = 1MHz	250	350	450	pF	





Single Line Uni-directional Transient Voltage Suppressor

ELECTRICAL CHARACTERISTICS CURVE

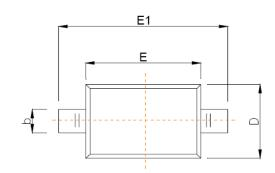


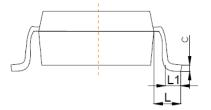


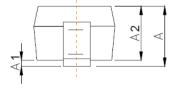
GSD12T

Single Line Uni-directional Transient Voltage Suppressor

SOD-323 PACKAGE OUTLINE DIMENSIONS







Symbol	Dimensions In Millimeters		
Symbol –	Min	Max	
A		1.00	
A1	0.000	0.100	
A2	0.800	0.900	
b	0.250	0.350	
с	0.080	0.150	
D	1.200	1.400	
E	1.600	1.800	
E1	2.500	2.700	
e	1.800	2.040	
L	0.475 REF		
L1	0.250	0.400	
θ	0°	8°	

